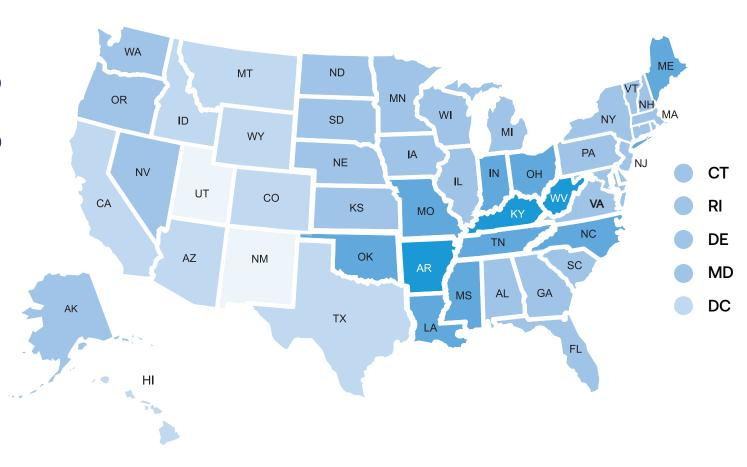


## Tiers, by rate per 100,000

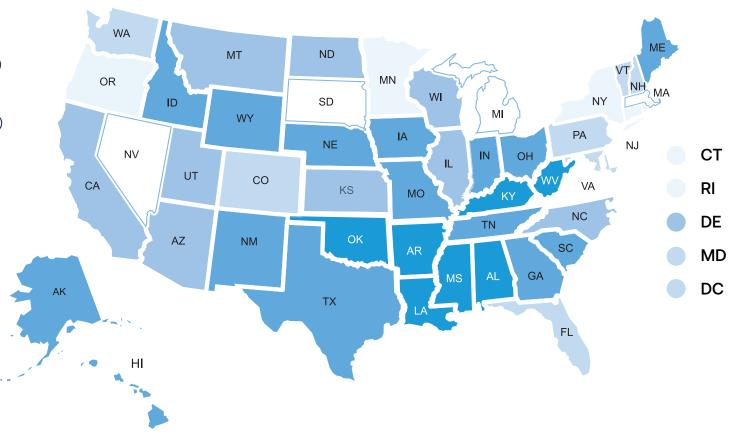
- Top (26.6 37.3)
- Above Average (37.4 50.8)
- Average (50.9 65.3)
- Below Average (65.4 80.8)
- Bottom (80.9 87.6)







- Top (28.0%-30.8%)
- Above Average (25.1%-27.9%)
- Average (22.9%-25.0%)
- Below Average (21.3%-22.8%)
- Bottom (19.7%-21.2%)
- Data Not Available

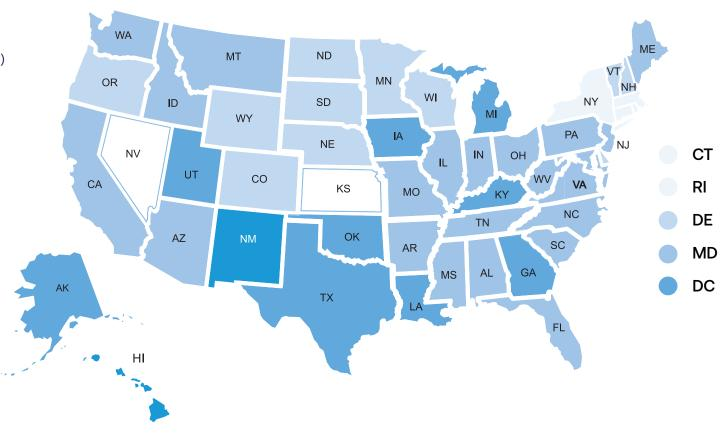




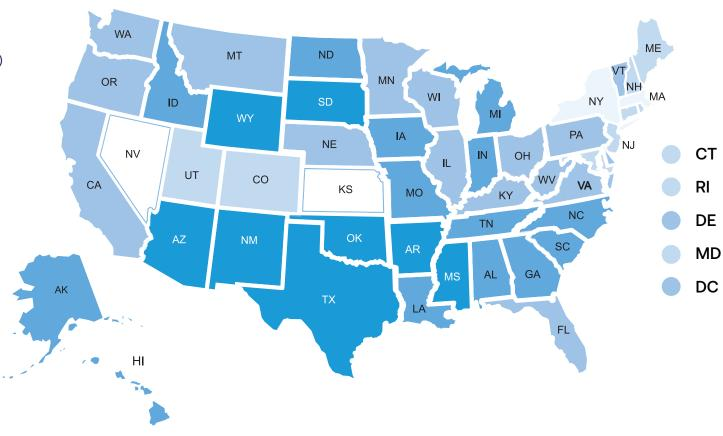
# State of Lung Cancer 2022



- Top (28.9%-31.9%)
- Above Average (25.9%-28.8%)
- Average (23.5%-25.8%)
- Below Average (21.5%-23.4%)
- Bottom (19.5%-21.4%)
- Data Not Available



- Top (27.0%-31.2%)
- Above Average (22.8%-26.9%)
- Average (19.3%-22.7%)
- Below Average (16.4%-19.2%)
- Bottom (13.5%-16.3%)
- Data Not Available

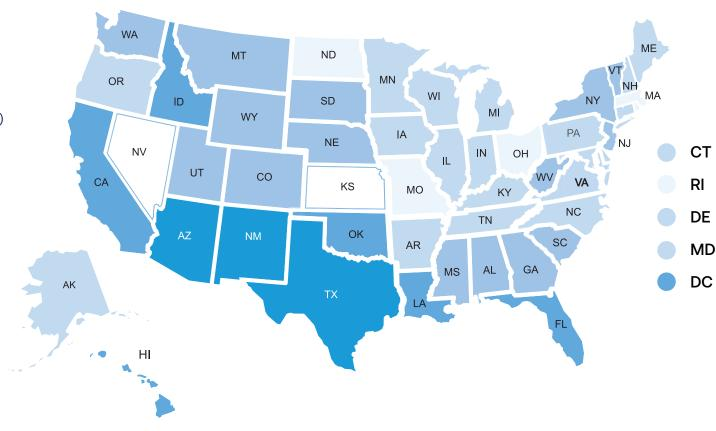




## State of Lung Cancer 2022



- Top (13.9%-16.7%)
- Above Average (16.8%-19.6%)
- Average (19.7%-23.1%)
- Below Average (23.2%-27.4%)
- Bottom (27.5%-31.7%)
- Data Not Available



- Top (12.1%-16.3%)
- Above Average (7.8%-12.0%)
- Average (4.7%-7.7%)
- Below Average (2.9%-4.6%)
- Bottom (1.0%-2.8%)
- Data Not Available

